



USER MANUAL



JGB Hose Tracking System URL Information

URL: https://assemblytracking.jgbhose.com/

The Subdomain is protected by Secure Sockets Layer (SSL) (https//). All of the pages within the Hose Tracking System are mobile friendly. Cookies must be enabled in any browser where HTS is being utilized.

<u>User Login</u>

URL: https://assemblytracking.jgbhose.com/

The link for Login can also be found at the bottom of www.jgbhose.com.

Customer Login

OR

NOTE: If want to log in from mobile device you can also scan the QR code in the HTS LOGO, which will direct you to the Login Screen.

Your User Login / User Password will be provided to you by your Sales Representative.

Login Screen JGB ENTERPRISES HOSE TRACKING SYSTEM

Note: Cookies should be enabled.

SUBMIT

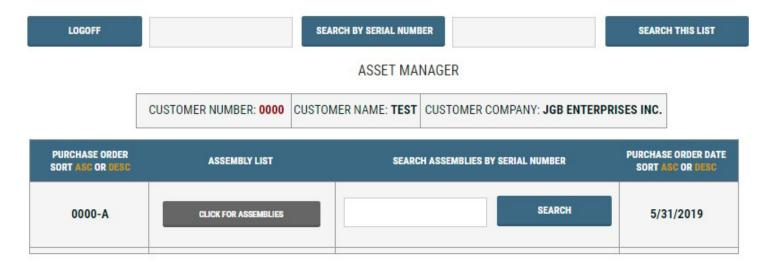


Asset Manager

Here the User Can

- View and Sort data via PO# or PO Date.
- See all allassemblies under each PO.
- Search for assemblies by serial number.

List of All Assemblies Screen Shot





List of all Customer's Assemblies

Here the User Can

- View each assembly's detail information.
- Search their complete list of assemblies.
- Sort all data in the columns by JGB part number, hose type, or Serial Number.

List of All Assemblies Screen Shot

LOGOFF BACK TO ASSET MANAGER			SEARCH BY SERIAL N	IUMBER		
	LIST OF ASSEMBLIES (2)					
PURCHASE ORDER: PO-98765	CUSTOMER NUM	MBER: 98765	CUSTOMER NAME: MIK	E CUSTOMER COMPANY: KLM		
	GB PART NUMBER ORT ASC OR DESC	HOSE TYPE SORT ASC OR DE	SERIAL NUMBER SC SORT ASC OR DESC	DOWNLOAD TEST CERTIFICATE		
MORE DETAILS	JGB-98765	НН	SN-9876	There are no Uploaded Files		
MORE DETAILS	JGB-98765	ННН	SN-98765	Test-Certificate.pdf		



Scanning Your Assembly: Step 1

Assembly Tag

Any assembly a customer requests entered into the Hose Tracking System will arrive wrapped with a tag that will include the following Information:

- Test Date
- Serial Number
- QR Code that includes all of the assembly's detailed information (See Slide: Assembly Detail Information). *The QR code can be scanned with the JGB Enterprises Mobile Application or a QR Reader of your choice.

NOTE: Apple (iOS) users simply use the camera on your device as it is an automatic QR Scanner

Download JGB's mobile app from Google Play or the Apple App Store

Tag Image

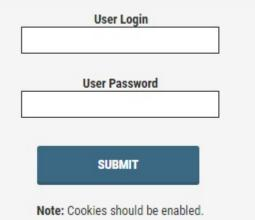






Scanning Your Assembly: Step 2

JGB ENTERPRISES HOSE TRACKING SYSTEM



When the QR Code is Scanned you will be asked to Login:

ASSEMBLY INFORMATION				
Customer Number:	98765			
Customer Name:	Mike			
JGB Part Number:	JGB-98765			
Hose Type:	ННН			
Assembly Description:	ААААА			
Assembly Date:	5/22/2019			
Required Test Period:	None			
Ship to Location:	344566 MMMMM MMMM			
Current Location:	89898 BBBBBB BBBBB			
	Change Current Location			
	344566 MMMMM MMMM T			
	CHANGE CURRENT LOCATION			
Serial Number:	SN-98765			
Test Pressure:				
PO Number:	P0-98765			
PO Date:	5/22/2019			
Notes:				
Uploaded File(s)	Test-Certificate.pdf			

After you are logged in you can view/edit that specific assembly's digital data:



Important Links & Info

Links:

JGB Hose Website: <u>www.jgbhose.com</u> Customer Login URL: <u>https://assemblytracking.jgbhose.com/</u> Google Play App Download: <u>http://ow.ly/yZEk30mqWdj</u> Apple App Store App Download: http://ow.ly/ID2I30mqWfX

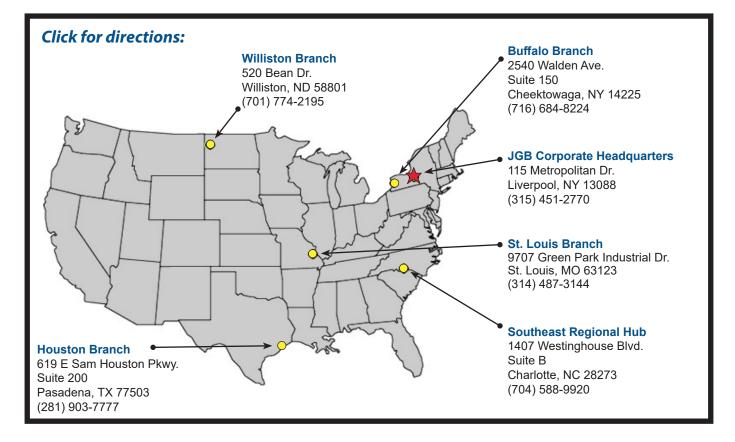
Questions:

For question contact your Sales Representative

OR

Jim Thayer 315-451-2770 x327 jthayer@jgbhose.com





Contact the branch nearest you, or visit <u>www.jgbhose.com</u> to request more information on our Assembly Lifecycle Manager!

For Support: Email: <u>jthayer@jgbhose.com</u> Phone: 315-451-2770 x327

ISO 9001:2015 Certified

© May 2019 JGB Enterprises, Inc. All Rights Reserved